STEPS TO PAY EXAM FEES ONLINE

STEP-1

FOR MOBILE USERS

ENTER THE HOME PAGE OF

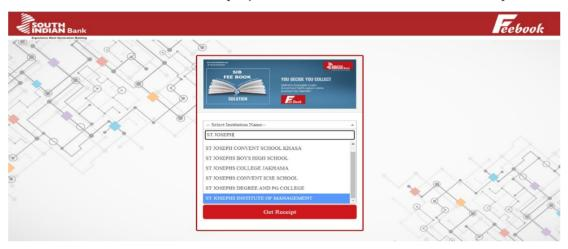
https://feebook.southindianbank.com/FeeBookUser/mirror

STEP-2

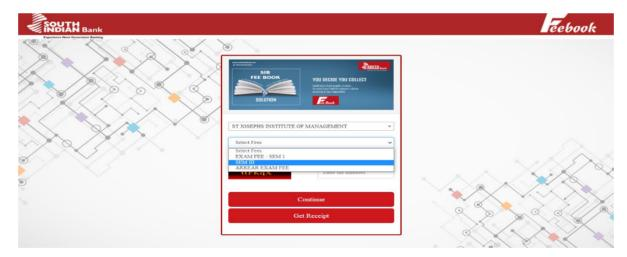
CLICK ON THE LINK FOR PAYMENT OF EXAM FEES

STEP -3

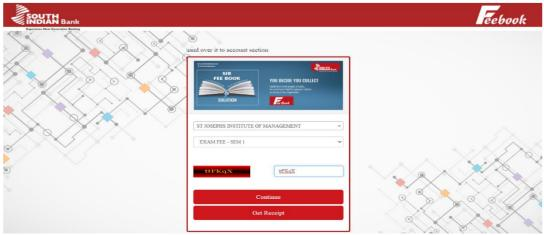
CLICK SELECT INSTITUTION NAME (ST JOSEPH'S INSTITUTE OF MANAGEMENT)



STEP: 4SELECT SEMESTER FEES (EXAM FEE – SEM 2) OR (SEM 4)



STEP:5 ENTER THE CAPTCHA AND CLICK CONTINUE



STEP: 6

ENTER YOUR D. NO (EX:21PBA101) AND GET DETAILS PLEASE ENTER YOUR NAME, DATE OF BIRTH & MOBILE NUMBER. THIS IS REQUIRED TO REPRINTYOUR E-RECEIPT, IF THE NEED ARISES.



STEP:7 CONTINUE

STEP: 8

CLICK THE SIB PAYGATE AND READ THE TERMS AND CONDITIONS CLICK AGREE WITH THE TERMSAND CONDITIONS CLICK PAY NOW



STEP: 9SELECT YOUR PAYMENT MODE

